
MKII SASHLESS

The MKII Sashless window system is designed for maximum visibility. With all framework contained to the outer edges the result is an unobtrusive view and maximum light.


It is best suited for use in partially covered or protected areas (eg. under awnings or eaves) such that protection is afforded against driving wind and rain. Also ideal for use on large cabinets, reception windows and display windows.

The MKII Sashless window system is best suited to 2 panel applications, alternatively used in 4 door applications by running multiple panels on each track or multiple tracks.





GUIDE VIEW



MKII SASHLESS COMPONENTS & REPLACEMENT PARTS



TT02212: Aluminium Double Headguide with Pile - 4500mm - Clear Anod.



TT05312: Aluminium Double Track -4500mm - Clear Anod.







TT52000: Adjustable Sheave (SS Wheel)

TT05212: Aluminium Race Section with Pile 4500mm - Clear Anod.



MKII SASHLESS SLIDING GLASS DOOR TRACK SYSTEM





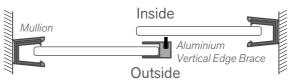
TT05311: Aluminium Double Track · 4500mm - Mill

TT05408: Nylon End Plate - Black



TT13511: Clear P.V.C. Vertical Edge Brace with Pile - 3000mm

USE OF MULLION AND EDGE BRACE



GLASS PREPARATION DETAILS:

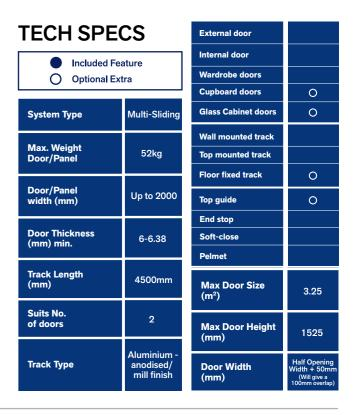
Cowdroy recommends all glass have polished edges and rounded or tipped corners.

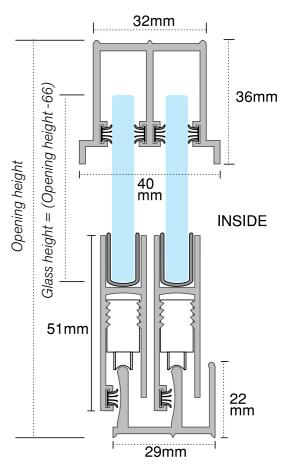
Double Track for 6mm & 6.38mm laminate glass panels



ARCHITECTURAL DRAWINGS







END VIEW

▶ www.cowdroy.com.au